

# Biotinylated Recombinant Human IL-12A&IL-12B Protein

Catalog No.: RP02584 Recombinant

# **Sequence Information**

 Species
 Gene ID
 Swiss Prot

 HEK293 cells 3592&3593
 P29460(IL-1

 2B)&P29459
 (IL-12A)

# Tags

C-His&Avi

#### **Synonyms**

CLMF; CLMF2; IL-12A; IL-12B; IL12; IL12 p70; IMD28; IMD29; NFSK; NKSF1; NKSF2; P35; IL-12 subunit p35; IL12A; interleukin 12

### **Product Information**

#### Source

# Purification

HEK293 cells

> 95% as determined by Tris-Bis PAGE; > 95% as determined by HPLC

#### **Endotoxin**

Less than 1EU per µg by the LAL method.

#### **Formulation**

#### Reconstitution

Centrifuge the tube before opening. Reconstitute to a concentration of 0.1-0.5 mg/mL in sterile distilled water. Avoid vortex or vigorously pipetting the protein. For long term storage, it is recommended to add a carrier protein or stablizer (e.g. 0.1% BSA, 5% HSA, 10% FBS or 5% Trehalose), and aliquot the reconstituted protein solution to minimize free-thaw cycles.

#### **Contact**



www.abclonal.com

## **Background**

Interleukin 12 (IL-12) is a pleiotropic cytokine that plays an essential role in Th1-type immune response against cancer, a condition where cells in a particular part of the body grow and reproduce uncontrollably.

#### **Basic Information**

#### Description

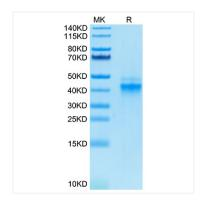
Recombinant Biotinylated Human IL-12 Protein is expressed from Expi293 with His tag and Avi tag at the C-terminal. ; It contains Ile23-Ser328(IL-12B)/Arg23-Ser219(IL-12A).

#### **Bio-Activity**

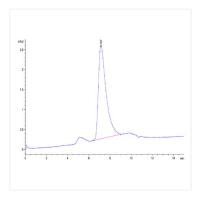
#### Storage

Store at  $-20^{\circ}$ C. Store the lyophilized protein at  $-20^{\circ}$ C to  $-80^{\circ}$ C up to 1 year from the date of receipt. <br/> <br/> After reconstitution, the protein solution is stable at  $-20^{\circ}$ C for 3 months, at 2-8°C for up to 1 week. Avoid repeated freeze/thaw cycles.

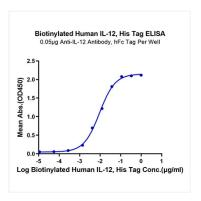
## **Validation Data**



Biotinylated Human IL-12 on Tris-Bis PAGE under reduced condition. The purity is greater than 95%.



The purity of Bitinylated Human IL-12 is greater than 95% as determined by SEC-HPLC.



Immobilized Anti-IL-12 Antibody, hFc Tag at  $0.5\mu g/ml$  ( $100\mu l/well$ ) on the plate. Dose response curve for Biotinylated Human IL-12, His Tag with the EC<sub>50</sub> of 9.3ng/ml determined by ELISA.